


# **B 5.- Upper Extremity Supports**

Upper Extremity Supports offered by Bio Dynamics are designed to enhance the activities of daily living (adl's) as well as aid in upper trunk support. The many modifications available will help create the final product that will suit all of the client's needs.

Upper Extremity Support manufactured by BioDynamics are offered in various forms; arm troughs, upper extremity support surfaces, arm/wrist straps, etc,.

# **B 5.1.- Upper Extremity Support Surface**



Upper Extremity Supports Surfaces offered by Bio Dynamics are designed to enhance the activities of daily living (adl's) as well as aid in upper trunk support. The many modifications available will help create the final product that will suit all of the client's needs. The various choices of mounting hardware allow our support surfaces to fit on most any mobility base.

The Upper Extremity Supports Surfaces are available in 3 surface materials; 3/8" clear Lexan, 1/4" Black Phenolic, 3/8" White Sanalite and 3/8" Black Sanalite.

BioDynamics offers 2 lines of Upper Extremity Supports Surfaces: BioDezine and BioForm. Four packages exist within both of the: BioDezine and BioForm lines of upper extremity support surfaces.

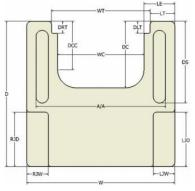
The list of modifications available to our line of Upper Extremity Supports Surfaces is detailed below.

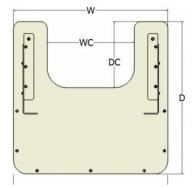
The dimensions of the Upper Extremity Supports Surfaces need to be specified.



## B 5.1.1.- BioDezine Upper Extremity Support Surface, Package

The BioDezine Upper Extremity Supports Surfaces are available in 4 surface materials; 3/8" clear Lexan, 1/4" Black Phenolic, 3/8" White Sanalite and 3/8" Black Sanalite. Our standard mounting option of slides with an attaching belt comes with an adjustable stop which controls how close the inner rim of the support surface will come to the client. The BioDezine Upper Extremity Support Package is also offered standard with up to 3 rims on the perimeter of the surface.





For Custom Trays

For Standard Trays

BioDezine Upper Extremity Support Surface, Package

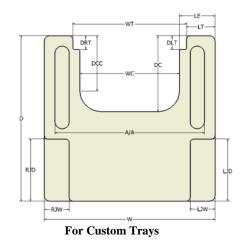
Model		Dezine Opper Extremity Support Surface, 1 ackage	Size	Dimension			
		Description		W	D	WC	DC
	CAA	BioDezine Upper Extremity Support Tray, 3/8" Clear Lexan, Slides w/ adjustable tray stops, Belt & up to 3 Rims	Small	20	18	10	7
5	CAB	BioDezine Upper Extremity Support Tray, 3/8" Clear Lexan, Slides w/ adjustable tray stops, Belt & up to 3 Rims	Medium	22	20	12	9
array of the same	CAC	BioDezine Upper Extremity Support Tray, 3/8" Clear Lexan, Slides w/ adjustable tray stops, Belt & up to 3 Rims	Large	24	24	16	11
CAA to CAD	CAD	Custom BioDezine Upper Extremity Support Tray, 3/8" Clear Lexan, up to 24"x24", Slides w/ adjustable tray stops, Belt & up to 3 Rims	Custom	n Template or Specs		ecs	
	CAE	BioDezine Upper Extremity Support Tray, 1/4" Black Phenolic, Slides w/ adjustable tray stops, Belt & up to 3 Rims	Small	20	18	10	7
	CAF	BioDezine Upper Extremity Support Tray, 1/4" Black Phenolic, Slides w/ adjustable tray stops, Belt & up to 3 Rims	Medium	22	20	12	9
postume	CAG	BioDezine Upper Extremity Support Tray, 1/4" Black Phenolic, Slides w/ adjustable tray stops, Belt & up to 3 Rims	Large	24	24	16	11
CAE to CAH	САН	Custom BioDezine Upper Extremity Support Tray, 1/4" Black Phenolic, up to 24"x24", Slides w/ adjustable tray stops, Belt & up to 3 Rims	Custom	Template or Specs		ecs	
	CAI	BioDezine Upper Extremity Support Tray, 3/8" White Sanalite, Slides w/ adjustable tray stops, Belt & up to 3 Rims	Small	20	18	10	7
	CAJ	BioDezine Upper Extremity Support Tray, 3/8" White Sanalite, Slides w/ adjustable tray stops, Belt & up to 3 Rims	Medium	22	20	12	9
	CAK	BioDezine Upper Extremity Support Tray, 3/8" White Sanalite, Slides w/ adjustable tray stops, Belt & up to 3 Rims	Large	24	24	16	11
CAI to CAL	CAL	Custom BioDezine Upper Extremity Support Tray, 3/8" White Sanalite, up to 24"x24", Slides w/ adjustable tray stops, Belt & up to 3 Rims	Custom	Т	emplate	e or Spe	ecs

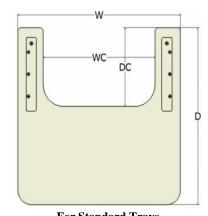


	CAM	BioDezine Upper Extremity Support Tray, 3/8" Black Sanalite, Slides w/ adjustable tray stops, Belt & up to 3 Rims	Small	20	18	10	7
	CAN	BioDezine Upper Extremity Support Tray, 3/8" Black Sanalite, Slides w/ adjustable tray stops, Belt & up to 3 Rims	Medium	22	20	12	9
	CAO	BioDezine Upper Extremity Support Tray, 3/8" Black Sanalite, Slides w/ adjustable tray stops, Belt & up to 3 Rims	Large	24	24	16	11
CAM to CAP	CAP	Custom BioDezine Upper Extremity Support Tray, 3/8" Black Sanalite, up to 24"x24", Slides w/ adjustable tray stops, Belt & up to 3 Rims	Custom	Те	emplate	or Spe	ecs

## B 5.1.2.- BioForm Upper Extremity Support Surface, Package

The BioForm Upper Extremity Supports Surfaces are available in 4 surface materials; 3/8" clear Lexan, 1/4" Black Phenolic, 3/8" White Sanalite and 3/8" Black Sanalite. Our standard mounting option of slides with an attaching belt insures the Upper Extremity Support Surface will stay in place.





For Standard Trays

BioForm Upper Extremity Support Surface, Package

Model		ioForm Upper Extremity Support Surface, Package		Dimension			
		Description	Size	W	D	WC	DC
	СВА	BioForm Upper Extremity Support Tray, 3/8" Clear Lexan, Slides & Belt	Small	20	18	10	7
	СВВ	BioForm Upper Extremity Support Tray, 3/8" Clear Lexan, Slides & Belt	Medium	22	20	12	9
	СВС	BioForm Upper Extremity Support Tray, 3/8" Clear Lexan, Slides & Belt	Large	24	24	16	11
CBA to CBD	CBD	Custom BioForm Upper Extremity Support Tray, 3/8" Clear Lexan, up to 24"x24", Slides & Belt	Custom	Template or Specs		cs	
	СВЕ	BioForm Upper Extremity Support Tray, 1/4" Black Phenolic, Slides & Belt	Small	20	18	10	7
9	CBF	BioForm Upper Extremity Support Tray, 1/4" Black Phenolic, Slides & Belt	Medium	22	20	12	9
1	CBG	BioForm Upper Extremity Support Tray, 1/4" Black Phenolic, Slides & Belt	Large	24	24	16	11
CBE to CBH		Custom BioForm Upper Extremity Support Tray, 1/4" Black Phenolic, up to 24"x24", Slides & Belt	Custom	Template or Specs			cs

# "If you don't see it.... Contact Us"



	СВІ	BioForm Upper Extremity Support Tray, 3/8" White Sanalite, Slides & Belt	Small	20	18	10	7
	CBJ	BioForm Upper Extremity Support Tray, 3/8" White Sanalite, Slides & Belt	Medium	22	20	12	9
	СВК	BioForm Upper Extremity Support Tray, 3/8" White Sanalite, Slides & Belt	Large	24	24	16	11
CBI to CBL	CBL	Custom BioForm Upper Extremity Support Tray, 3/8" White Sanalite, up to 24"x24", Slides & Belt	Custom Template or Sp		or Spe	cs	
	СВМ	BioForm Upper Extremity Support Tray, 3/8" Black Sanalite, Slides & Belt	Small	20	18	10	7
	CBN	BioForm Upper Extremity Support Tray, 3/8" Black Sanalite, Slides & Belt	Medium	22	20	12	9
	СВО	BioForm Upper Extremity Support Tray, 3/8" Black Sanalite, Slides & Belt	Large	24	24	16	11
CBM to CBP		Custom BioForm Upper Extremity Support Tray, 3/8" Black Sanalite, up to 24"x24", Slides & Belt	Custom	Template or Spece		cs	

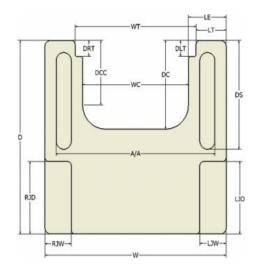
# **B 5.1.3.-** Upper Extremity Support Surface Materials

The BioDynamics Upper Extremity Supports Surface materials have been selected to maximize the life span and integrity of the support surface.

Clear Lexan offers the consumer the ability to enjoy the benefits of being able to view their lower extremities while offering a very durable surface.

The Black Phenolic surface is a pulp based product that offers a smooth, lightweight, non transparent surface.

The Black and White Sanalite is an FDA approved surface for the food service industry making it an ideal selection for "messy" applications and/or situations which require an easy to clean surface.



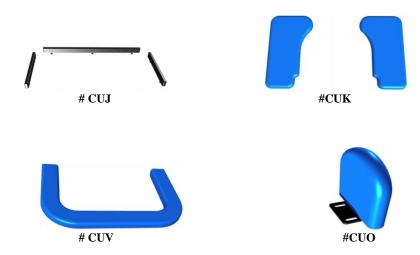
**Upper Extremity Support Surface Materials** 

opportunity and product and an arrangement of the contract and						
Model	Description	Dimension				
CUA	3/8" Clear Lexan, up to 24" x 24"	Template or Specs				
CUB	1/4" Black Phenolic, up to 24" x 24"	Template or Specs				
CUC	3/8" White Sanalite, up to 24" x 24"	Template or Specs				
CUD	3/8" Black Sanalite, up to 24" x 24"	Template or Specs				



# **B 5.1.4.- Upper Extremity Supports Surface Modifications**

The extensive offering of modifications listed below can be selected in conjunction with any of the Upper Extremity Support Surface Packages or Upper Extremity Support Surface Materials.



**Upper Extremity Supports Surface Modifications** 

Model	Description	Dimension
CUF	Custom Perimeter Cut-outs (I.EJoystick, Power seat function switch, self propelling notches, etc.)	Template or Specs
CUG	Custom Surface Cut-outs (Joystick, Power seat function switch, etc.)	Template or Specs
CUH	Oversize width (from 24" to 30")	Template or Specs
CUI	Oversize depth (from 24" to 30")	Template or Specs
CUJ	Set of Rims (up to 3)	Template or Specs
CUK-V393	Pad elbow portion of board *	Template or Specs
CUV-V393	Pad Inner rim of board *	Template or Specs
CUM-V393	Pad Top of board *	Template or Specs
CUN-V393	Pad Bottom of board *	Template or Specs
CUO-V393	Padded Protraction Blocks w/Hardware (pair) *	Template or Specs
CUP	Clear Plastic Overlay with Velcro attachment	Template or Specs
CUU	Clear Plastic Underlay with Velcro attachment	Template or Specs
CUW	Upgrade Belt to Auto Buckle Style	1.5"
CUX	Custom Upper Extremity Support Modification	Template or Specs

#### Note:

If covering other than Black Vinyl is desired, replace the last four digits of the model number (V393) with those from Color Selection section. i.e.-CUK-V393 becomes CUK-V354 when Vinyl Royal Blue is desired.

<sup>\*</sup> All padded modifications are covered with **black vinyl** unless otherwise requested



## **B 5.1.5.-** Upper Extremity Support Surface Mounting Hardware

Our standard mounting option of slides with an attaching belt comes with an adjustable stop which controls how close the inner rim of the support surface will come to the client.

The other option is a single slide on one side and a limiting wall with a stop and two sets of velcro straps on the other side. This option is useful when used with a power wheelchair. It allows for the support surface to be placed on to the arms instead of sliding which would be hindered by the joystick.



**Upper Extremity Support Surface Mounting Hardware** 

Model	Description	Dimension				
CHA	Two Slides and a Belt with Fastex Buckle	Template or Specs				
CHB	Two Slides with built-in adjustable stops and a Belt with Fastex Buckle	Template or Specs				
CHR	Single Slide and a limiting wall on Rt side	Template or Specs				
CHL	Single Slide and a limiting wall on Lf side	Template or Specs				